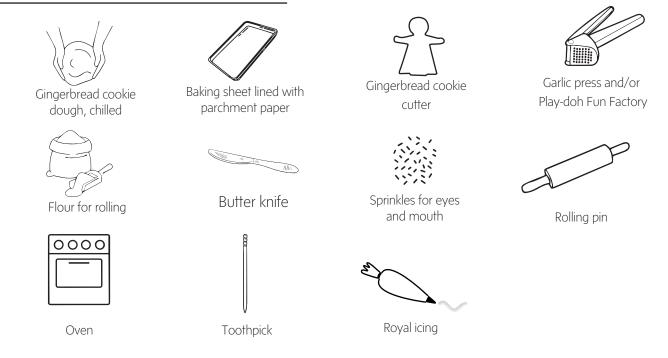
Gingerbread Parkas

Supplies



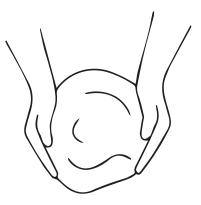
Refer to page 39 for Alutiiq parka inspiration, or look at photos and drawings of Alutiiq clothing.

Step 1

Mix

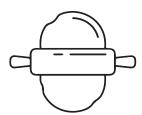


Make your dough and chill it overnight. We recommend Martha Stewart's gingerbread recipe: https://www.marthastewart.com/856801/basic-gingerbread-cookies



Step 2

Cut



Roll out a portion of your dough and cut out enough gingerbread people to fill one sheet without crowding (6 per sheet). Cut the cookies at least 1/8 inch thick. Place the cut cookies on parchment paper on a cookie sheet. While you are working, keep the rest of your dough in the refrigerator.

Step 3

Decorate

Use candy sprinkles to add eyes and a mouth.

Press some dough through the garlic press to form strands and give your cookie a hair style. Press some dough through the garlic press, or cut length of dough to form strands for making clothing. Use the drawing of Alutiiq clothing on page 39 for inspiration.



Bake

Bake your cookies following recipe directions. Be careful not to overbake. The cookies will harden a little as they cool, so take them out before they start to brown.

lce

When the cookies are completely cooled, you can add royal icing to accent clothing details or color areas. Use red, white, and black—traditional Alutiiq colors.

Note: To see a video demonstration of this activity visit the craft page of the museum's web site at alutiiqmuseum.org.